



FOREWORD	
INTRODUCTION	01
SALIENT FEATURES	02
THE FRAMEWORK	03
RESULTS	04
F MEE TR EVALUATIONS	05
DINGS OF ASSESSMENT	06
THE WAY AHEAD	07

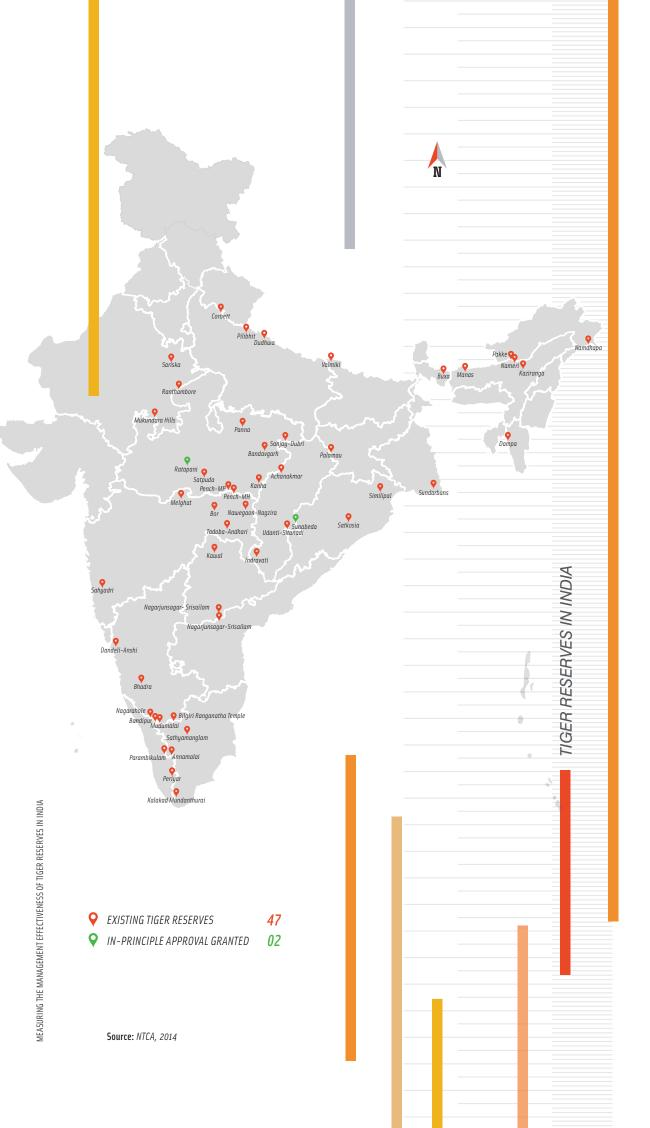
MPAR

M

NEW FI

Чſ

© Ravi Parmar





The Management Effectiveness Evaluation (MEE) Process is a global framework to evaluate the performance of protected areas. I am very happy to note that India is among the select countries in the world that has institutionalized the MEE process for its network of protected areas. India has not only independently assessed the effectiveness of 28 tiger reserves in 2005-2006, but has taken this process forward, by extending this evaluation in 2010-11 to all 39 tiger reserves and in 2014 to all 43 tiger reserves. The outcomes of these assessments are encouraging and despite all odds, our park managers and front-line staff are putting up a valiant effort to conserve our natural heritage. There has been an improvement in the overall MEE score of all 43 tiger reserves from 65 percent in 2010-11 to 69 percent in 2014, for which I would like to compliment all concerned. I understand that better protection is required for the five tiger reserves, located in the 'Red Corridor'. This is a daunting task, and I urge all sections of society to cooperate with us and support our forest and field staff.

I urge the field managers of all tiger reserves to closely monitor the performance of the 31 'headline indicators' customized around the conservation needs of India, to ensure the long-term conservation of our magnificent tigers and the biological diversity that tiger reserves harbour.

I take this opportunity to compliment the National Tiger Conservation Authority (NTCA), Wildlife Institute of India (WII), Chief Wildlife Wardens of all Tiger Range States and above all the park managers and the front-line staff for their valuable contribution in securing the conservation of our national animal.

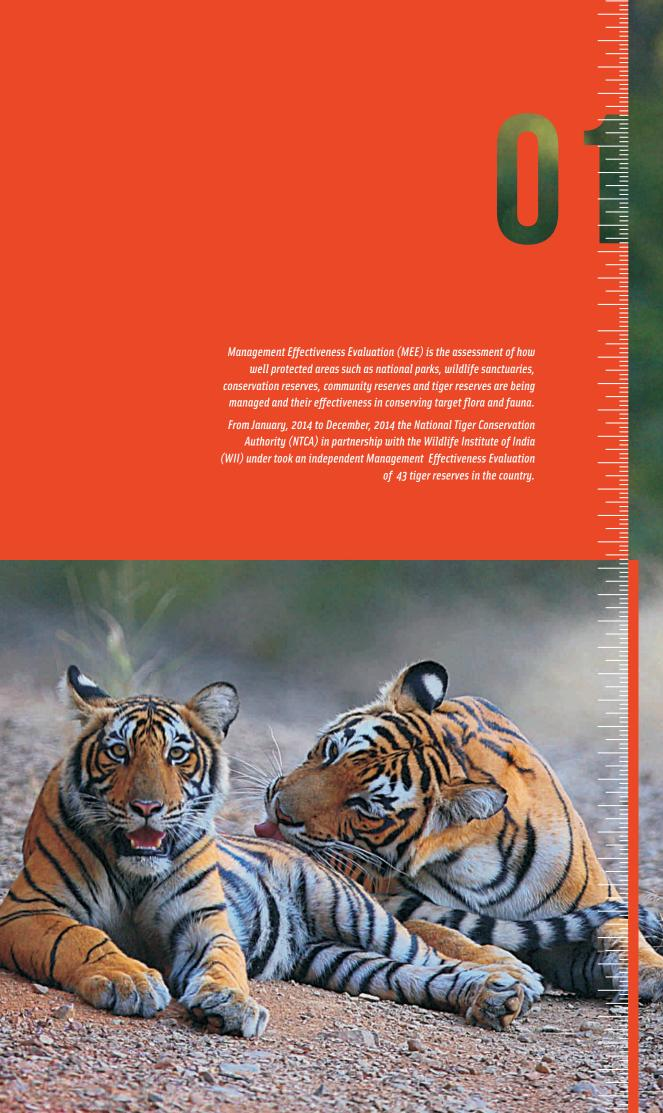
Prakash Javadekar Minister of State (Independent Charge) Environment, Forests & Climate Change Government of India





Management Effectiveness Evaluation (MEE) is the assessment of how well protected areas such as national parks, wildlife sanctuaries, conservation reserves, community reserves and tiger reserves are being managed and their effectiveness in conserving target flora and fauna.

From January, 2014 to December, 2014 the National Tiger Conservation Authority (NTCA) in partnership with the Wildlife Institute of India (WII) under took an independent Management Effectiveness Evaluation of 43 tiger reserves in the country.



# SALIENT FEATURES

© Dr. Anirudha Majumdar



9

EVALUATION WAS DONE BY ADAPTING A GLOBALLY USED FRAMEWORK THAT IS USED IN OVER 140 COUNTRIES IN THE WORLD

### 9

43 TIGER RESERVES WERE EVALUATED INCLUDING THE FIVE IN 'RED CORRIDOR'


## 02

### Q

FIVE INDEPENDENT TEAMS CONDUCTED THE EVALUATION.

### **Q**

31 HEADLINE INDICATORS, DEVELOPED ESPECIALLY FOR THE INDIAN SITUATION.



The Framework consists of six elements viz. Context, Planning, Inputs, Process, Output and Outcome; each of them has a precise focus of evaluation. This Framework assesses the importance of each tiger reserve for conservation in the face of current threats to the species.

Context: status and threats Where are we now?

Outcome What did we achieve?

Output What did we do and what products or services were produced?

> Management process How do we go about it?

**Evaluation** 

For this, the resources used for the successful implementation of programmes that meet management objectives are evaluated for measurable results of their effectiveness and relevance.

- The various criteria within the major elements of the
- evaluation framework include parameters such as:
- vulnerability of tiger populations within protected area design
- management planning
- suitability of these plans in the context of the major threats

Planning Where do we want we get there?

et al, 2006\* © Dr. Bitapi C. Sinha Source: Hockings et al, 2006\*

Inputs What do we need?

\*Hockings, M., Stolton, S., Leverington, F., Dudley, N. and Courrau, J. 2006. Evaluating Effectiveness: A framework for assessing management of protected areas, (2<sup>st</sup> edn.) World Commission on Protected Areas, IUCN,

Gland, Switzerland.



EASURING THE MANAGEMENT EFFECTIVENESS OF TIGER RESERVES IN INDIA

### LANDSCAPE RESULTS

The 43 tiger reserves in 17 States were grouped into the same Landscape Clusters as the tiger estimation exercise. The five clusters had an overall MEE of 69.63 percent.

### Arranged in descending percentages, the Landscape Cluster MEE scores were:

States	No. of Tiger Reserves	Mean MEE Score %	Mean Score Range %
Madhya Pradesh	6	79.44	70-89
Karnataka, Kerala and Tamil Nadu	11	76.69	61-91
Uttar Pradesh, Uttarakhand, Rajasthan and Maharashtra	9	71.50	52-78
Arunachal Pradesh, Assam, Mizoram and West Bengal	8	62.90	48-85
Bihar, Chhattisgarh, Odisha, Andhra Pradesh and Jharkhand	9	57.62	45-75
Total	43	69.63	45-91
	Madhya Pradesh Karnataka, Kerala and Tamil Nadu Uttar Pradesh, Uttarakhand, Rajasthan and Maharashtra Arunachal Pradesh, Assam, Mizoram and West Bengal Bihar, Chhattisgarh, Odisha, Andhra Pradesh and Jharkhand	ReservesMadhya Pradesh6Karnataka, Kerala and Tamil Nadu11Uttar Pradesh, Uttarakhand, Rajasthan9and Maharashtra9Arunachal Pradesh, Assam, Mizoram and8West Bengal9Bihar, Chhattisgarh, Odisha, Andhra Pradesh9and Jharkhand9	ReservesScore %Madhya Pradesh679.44Karnataka, Kerala and Tamil Nadu1176.69Uttar Pradesh, Uttarakhand, Rajasthan971.50and Maharashtra971.50Arunachal Pradesh, Assam, Mizoram and West Bengal862.90Bihar, Chhattisgarh, Odisha, Andhra Pradesh and Jharkhand957.62

### © Dr. Anirudha Majumdar

### MEE Ratings of Tiger Reserves within each cluster in 2014 evaluation

Cluster Number	States	Tiger Reserves	MEE Ratings	
I	Uttarakhand	Corbett	Very Good	
	Maharashtra	Melghat	Very Good	
	Maharashtra	Pench	Very Good	
	Maharashtra	Tadoba-Andhari	Very Good	
	Uttar Pradesh	Dudhwa	Good	
	Rajasthan	Ranthambore	Good	
	Maharashtra	Sahyadri	Good	
	Rajasthan	Mukundara Hills	Fair	
II	Madhya Pradesh	Kanha	Very Good	
	Madhya Pradesh	Pench	Very Good	
	Madhya Pradesh	Satpuda	Very Good	
	Madhya Pradesh	Bandhavgarh	Good	
	Madhya Pradesh	Sanjay-Dubri	Good	
	Bihar	Valmiki	Very Good	
	Chhattisgarh	Achanakmar	Fair	
	Andhra Pradesh	Kawal	Fair	
	Orissa	Satkosia	Fair	
IV	Tamil Nadu	Annamalai	Very Good	
1	Karnataka	Bandipur	Very Good	
	Tamil Nadu	Kalakad-Mundanthurai	Very Good	
	Tamil Nadu	Mudumalai	Very Good	
	Karnataka	Nagarhole	Very Good	
a la compañía de la c	Kerala	Parambikulam	Very Good	
	Kerala	Periyar	Very Good	
	Karnataka	Bhadra	Good	
	Karnataka	Biligiri Ranganatha Temple	Good	
	Karnataka	Dandeli-Anshi	Good	
	Tamil Nadu	Sathyamanglam	Good	
V	West Bengal	Sundarbans	Very Good	
	West Bengal	Виха	Good	
	Mizoram	Dampa	Good	
	Assam	Kaziranga	Good	
	Assam	Manas	Good	
as some of	Arunachal Pradesh	Pakke	Good	
	Arunachal Pradesh	Namdapha	Fair	
	Assam	Nameri	Fair	
Red Corridor	Andhra Pradesh	Nagarjunsagar-Srisailam	Good	
THE REPORT OF	Chhattisgarh	Indravati	Fair	
	Jharkhand .	Palamau	Fair	
	Orissa	Similipal	Fair	
	Chhattisgarh	Udanti-Sitanadi	Fair	
Tiger Reserves that	Madhya Pradesh	Panna	Very Good	
had lost all tigers	Rajasthan	Sariska	Good	

Ratings in %: Poor – Upto 40; Fair - 41 to 59; Good - 60 to 74; Very Good - 75 and above



EASURING THE MANAGEMENT EFFECTIVENESS OF TIGER RESERVES IN INDIA

### OUTCOMES OF THE MEE PROCESS (2014)

### Category-wise outcome of MEE Process

S. No.	Category	Name of Tiger Reserve
1	Very Good	Annamalai, Bandipur, Corbett, Kalakad-Mundanthurai, Kanha, Melghat, Mudumalai, Nagarhole, Panna, Parambikulam, Pench (MH), Pench (MP), Periyar, Satpuda, Sundarbans, Tadoba-Andhari and Valmiki
2	Good	Bandhavgarh, Bhadra, Biligiri Ranganatha Temple, Buxa, Dampa, Dandeli-Anshi, Dudhwa, Kaziranga, Manas, Nagarjunsagar-Srisailam, Pakke, Ranthambore, Sahyadri, Sanjay-Dubri, Sariska and Sathyamanglam
3	Fair	Achanakmar, Indravati, Kawal, Mukundara Hills, Namdapha, Nameri, Palamau, Satkosia, Similipal and Udanti-Sitanadi
4	Poor	

### Category-wise outcome of MEE Process of Tiger Reserves falling in the 'Red Corridor'

S. No.	Category	Name of Tiger Reserve
1	Very Good	
2	Good	Nagarjunsagar-Srisailam
3	Fair	Indravati, Palamau, Similipal and Udanti-Sitanadi
4	Poor	a second s

### Category-wise outcome of MEE Process of Tiger Reserves which had recently lost all the tigers

S. No.	Category	Name of Tiger Reserve
1	Very Good	Panna
2	Good	Sariska
3	Fair	-
4	Poor	

### Summary of MEE Process of Tiger Reserves


Rating	Number of Tiger Reserves	Percentage
Very Good	17	40
Good	16	37
Fair	10	23
Poor	-	-

### COMPARISON OF MEE TR EVALUATIONS FROM 2005-06 TO 2014-15

Cluster Number	Tiger Reserves	MEE Ratings			Change Status
	Year No. of notified TR	2005-06 28	2010-11 39	2014-15 43	
l	Corbett	Very Good	Good	Very Good	1
	Dudhwa	Very Good	Good	Good	-
	Melghat	Very Good	Good	Very Good	$\uparrow$
	Mukundara Hills	-	-	Fair	-
	Pench (MH)	Good	Good	Very Good	$\uparrow$
	Ranthambore	Fair	Good	Good	-
	Sahyadri	-	Fair	Good	- ↑ ↑
	Sariska	Poor	Fair	Good	$\uparrow$
	Tadoba-Andhari	Good	Good	Very Good	$\uparrow$
	Bandhavgarh	Good	Very Good	Good	$\downarrow$
	Kanha	Very Good	Very Good	Very Good	-
	Panna	Very Good	Very Good	Very Good	-
	Pench (MP)	Very Good	Very Good	Very Good	-
	Sanjay-Dubri	-	Fair	Good	$\uparrow$
	Satpuda	-	Very Good	Very Good	-
	Achanakmar	-	Fair	Fair	-
	Indravati	Poor	Poor	Fair	$\uparrow$
	Kawal	-	-	Fair	-
	Nagarjunsagar-Srisailam	Fair	Good	Good	-
	Palamau	Very Good	Poor	Fair	$\uparrow$
	Satkosia	-	Poor	Fair	$\uparrow$
	Similipal	Very Good	Fair	Fair	-
	Udanti-Sitanadi	-	Poor	Fair	
	Valmiki	Fair	Fair	Very Good	$\uparrow \uparrow$
IV	Annamalai	-	Very Good	Very Good	-
	Bandipur	Good	Very Good	Very Good	-
	Bhadra	Good	Very Good	Good	$\downarrow$
	Biligiri Ranganatha Temple	-	-	Good	-
	Dandeli-Anshi	-	Very Good	Good	$\downarrow$
	Kalakad-Mundanthurai	Fair	Very Good	Very Good	-
	Mudumalai	-	Very Good	Very Good	-
	Nagarhole	Good	Good	Very Good	T
	Parambikulam	-	Very Good	Very Good	-
	Periyar	Good	Very Good	Very Good	-
	Sathyamanglam	-	-	Good	-
V	Buxa	Good	Good	Good	-
	Dampa	Good	Good	Good	-
	Kaziranga	-	Very Good	Good	$\downarrow$
	Manas	Fair	Good	Good	-
	Namdapha	Fair	Fair	Fair	-
	Nameri	Good	Fair	Fair	-
	Pakke	Fair	Good	Good	-
	Sundarbans	Very Good	Very Good	Very Good	-

### NEW FINDINGS OF ASSESSMENT


- Two percent increase in Very Good Category; Six percent increase in Good Category; Two percent increase in Fair Category; and Ten percent decrease in Poor Category
- Tiger Reserves such as Panna and Sariska that had lost all their tigers are performing well.
- The MEE Assessment 2014 indicates most tiger reserves have complied with statutory requirements such as declaration of buffer zone, tiger conservation plans and have carried out a good assessment of their threats.
- Better trained manpower is required to decrease biotic interferences in the core area.
- Population trends of all the endangered species need to be monitored effectively.




## THE WAY AHEAD



The 2014 Management Effectiveness Evaluation (MEE) indicates an improvement in the overall management of tiger reserves. The management in five tiger reserves in the 'Red Corridor' has improved compared to earlier evaluation but still requires special measures to deal with their current situation. The NTCA in collaboration with WII and Zoological Society of London (ZSL) has developed a "Monitoring System for Tigers – Intensive Patrolling and Ecological Status" (M-STrIPES) for managers to assess the status of protection, ecological and biotic pressures and when adaptive management is necessary. The pilot testing of M-STrIPES in 7 tiger reserves has inter-alia provided quantitative data/information which complements the findings of MEE process. The M-STrIPES will now be implemented in all tiger reserves. The recommendations for all 43 tiger reserves contained in MEE Report 2014 will have to be speedily implemented. The strengths, weaknesses and immediate actionable points coming out of the MEE process will have to be taken into account in the Tiger Conservation Plans (TCPs) and Annual Plan of Operations (APOs) and the Regional Offices of the NTCA will have to play a major role in further enhancing the management effectiveness of tiger reserves.





For more information, contact:

**Dr. Rajesh Gopal** Member Secretary, National Tiger Conservation Authority, New Delhi Email: rajeshgopal8155@gmail.com

**Dr. Vinod B. Mathur** Director, Wildlife Institute of India, Chandrabani, Dehradun Email: dwii@wii.gov.in

© Krishnendu Bose